

shower valves - Telo Thermostatic Bath Shower Mixer

gives you total control showering

Introduction

The popular style of the Telo range ensures that it is at home in whatever setting it is installed. A flagship product of the Inta range, the Telo has proven itself time and time again to be a popular choice.



- Suitable for use with unvented supplies, combi boilers, gravity and mains pressure systems
- Thermal cartridge technology
- Temperature stability of +/-2°C
- Fail safe on hot and cold supplies
- Operating pressure range of 0.2 to 5 bar
- Integrated flow diverter
- WRAS and TMV2 approved

Product Range

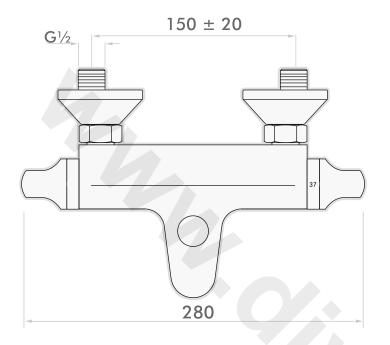
| Description | Code |
|---|-----------|
| telo thermostatic bath shower mixer with flexible slide rail kit | TL30014CP |
| telo thermostatic bath shower mixer with flexible slide rail kit and deck mounting legs | TL30024CP |

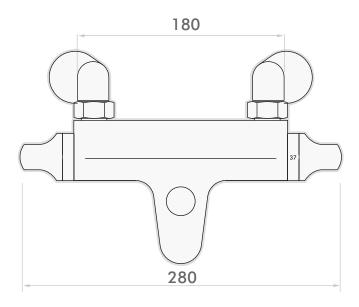


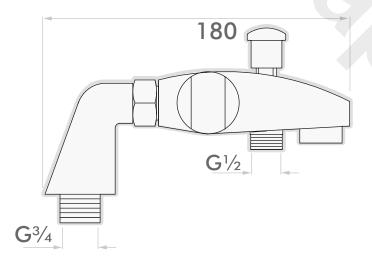


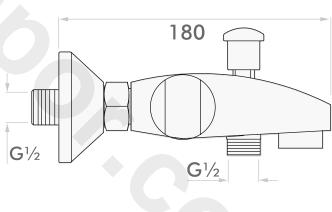


shower valves - Telo Thermostatic Bath Shower Mixer















shower valves - Telo Thermostatic Bath Shower Mixer

Features

Technical Specification

| Max Inlet Pressure stati | С | 5 Bar |
|--|--------------------------|-------------------------|
| Min Inlet Pressure dyna | ımic | 0.2 Bar |
| Max Inlet Temperature | | 85°C |
| Factory Pre-set Temper | ature | 38°C with max temp stop |
| Inlet Connections | | G ¾" F BSP (valve body) |
| Outlet Connections | | G ½" F BSP |
| Min Temperature to achieve hot or cold failsafe 15°C | | |
| System Installation | Unvented, Pressurised, C | Gravity and |
| | Combination Boilers | |

