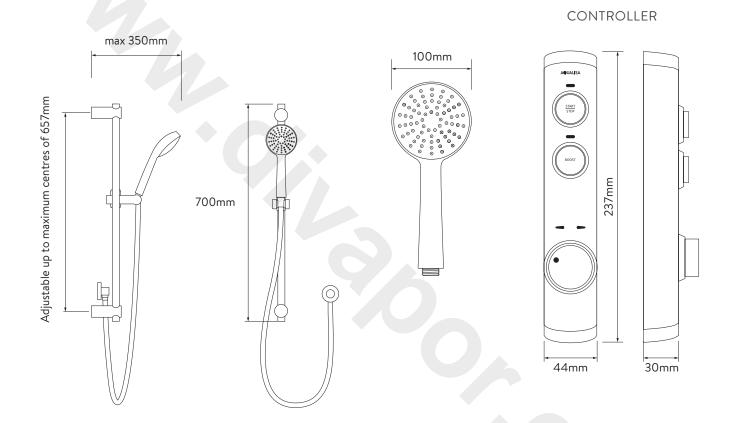
AQUALISA iSYSTEM™ SMART CONCEALED



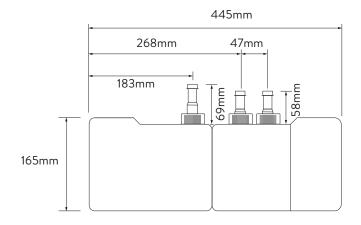
WITH ADJUSTABLE HEAD - GRAVITY PUMPED

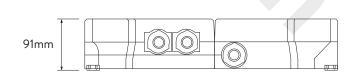
.....

DIMENSIONAL DRAWINGS



AQUALISA SMARTVALVE™





AQUALISA iSYSTEM™ SMART CONCEALED



WITH ADJUSTABLE HEAD - GRAVITY PUMPED

TECHNICAL SPECIFICATIONS

Minimum pressure requirements	Aqualisa SmartValve TM must be sited no higher than the base level of the cold water cistern (Gravity Pumped)
Maximum pressure requirements	1bar (Gravity)
Aqualisa SmartValve™ inlet fitting connections	15mm push fit
Valve inlet centres	48mm
Inlet supply positions	Hot right, cold left
Aqualisa SmartValve™ outlet fitting connection	15mm push fit
Permissible Aqualisa SmartValve™ sitting location	Loft, airing cupboard, under bath
Supply temperature	Cold inlet temperature 1°C (minimum) Cold inlet temperature 15°C (maximum) Hot inlet temperature 65°C (maximum)
Water system	Gravity
Features	One touch start/stop control LED display indicates when pre-selected temperature has been reached Compatible with wired remote control Boost button for enhanced flow Wi-Fi & App compatible – control your product with your smart phone and smart home device e.g. Alexa, Google App functions include start/stop, shower timer, user dashboard, usage tracker and help & support
Colour	Aqualisa SmartValve
Guarantee period	5-year guarantee – shower unit
	2-year guarantee – shower head and kit
Approvals	CE Marking